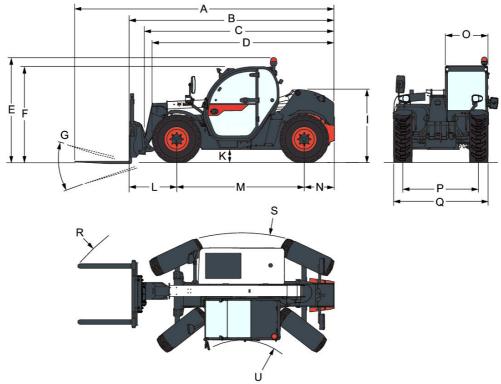


Telescopics
Specifications

Dimensions

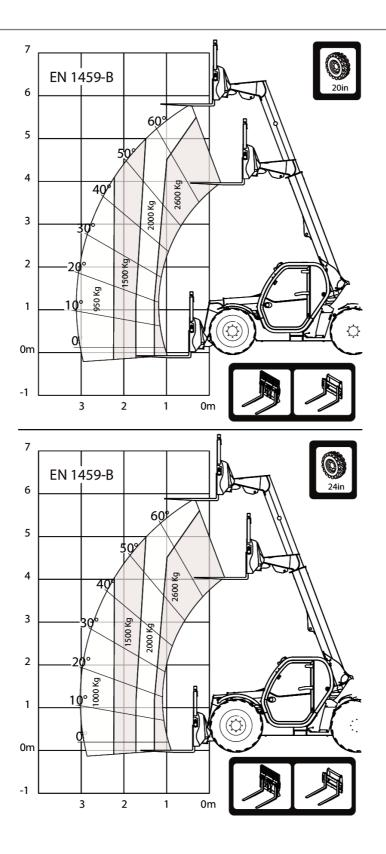


· ·	
(A) Overall length (to forks tip)	5712.0 mm
(B) Overall length (to forks face)	4507.0 mm
(C) Overall length (to headstock pin)	4140.0 mm
(D) Overall length (to front tyres / Stabilizers (when equipped)	4035.0 mm
(D*) Overall length (to front tyres 24" / Stabilizers (when equipped)	4123.0 mm
(E) Overall height (with rotating beacon)	2290.0 mm
(E*) Overall height with 24" tyres (with rotating beacon)	2374.0 mm
(F) Overall height (with roof wiper)	2140.0 mm
(F*) Overall height with 24" tyres (with roof wiper)	2225.0 mm
(I) Height back of the machine	1587.0 mm
(I*) Height back of the machine with 24" tyres	1671.0 mm
(K) Ground clearance	264.0 mm
(K*) Ground clearance with 24" tyres	348.0 mm
(L) Length - Front axle to forks face	1020.0 mm
(M) Wheelbase	2820.0 mm
(N) Length - Rear axle to machine rear	667.0 mm
(O) Operator cab outside width	930.0 mm
(P) Track width	1666.0 mm
(Q) Width over standard tyres	2100.0 mm
(S) External turning radius (at tyres)	3717.0 mm
(S*) External turning radius with 24" tyres (at tyres)	3875.0 mm
(U) Internal turning radius (cab)	1329.0 mm
(U*) Internal turning radius with 24" tyres (cab)	1503.0 mm
(R) External turning radius (with forks spaced 1040 mm ext.)	4713.0 mm
(R*) External turning radius with 24" tyres (with forks spaced 1040 mm ext.)	4820.0 mm
(G) Carriage rotation angle	136.0°



Telescopics
Specifications

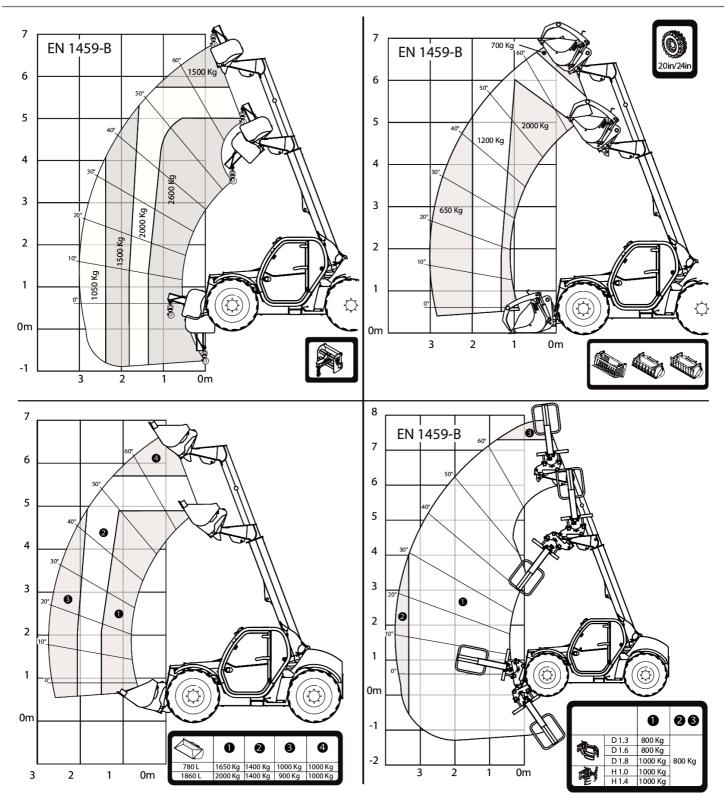
Load Charts





Telescopics
Specifications

Load Charts





Telescopics Specifications

_		_					
п	-	no-E	-	rm	-	100	00
-		III II	r n		7	т 1	(- (-

Tilt Breakout force Drawbar pull (20" tyres) Drawbar pull (24" tyres) Max. gradeability (20" tyres) Max. gradeability (24" tyres) Max. gradeability with rated load (20" tyres) Max. gradeability with rated load (24" tyres) Rated capacity Capacity (at max. height on tyres) Capacity at max. reach (20" tyres) Capacity at max. reach (24" tyres) Lifting height (20" tyres) Lifting height (24" tyres) Max. reach (20" tyres) Max. reach (24" tyres) Reach at max height on tyres (20" tyres) Reach at max height on tyres (24" tyres)	4600 daN 4900 daN 4100 daN 33.0° 33.0° 31.0° 2600 kg 2000 kg 950 kg 1000 kg 5800.0 mm 5890.0 mm 3100.0 mm 3010.0 mm 420.0 mm 330.0 mm
Cycle times	5.3 s
Boom raising Boom lowering	4.0 s
Boom extension	5.0 s
Boom retraction	3.6 s
Crowding	2.5 s
Dumping	2.4 s
Weights	
Unladen weight (20" tyres)	4840 kg
Unladen operating Weight (20" tyres)	5020 kg
Unlade operating Weight on front axle (20" tyres)	2460 kg
Unladen operating Weight on rear axle (20" tyres)	2560 kg
Unladen weight (24" tyres)	
Unladen operating Weight (24" tyres)	4960 kg 5140 kg

Engine

Make / Model Bobcat D34 **DIESEL** Fuel WATER Cooling Rated power (ISO 14396) 74.5 kW Rated speed 2400.0 RPM Maximum torque at 1400 rpm 430.0 Nm Number of cylinders 4.0 Displacement 3.40 L Bore 98.0 mm Stroke 113.0 mm

Unlade operating Weight on front axle (24" tyres)

Unladen operating Weight on rear axle (24" tyres)

Max ground Pressure on tyres-hard soil

Lubrication Gear pump pressure

2520 kg

2620 kg

11.0



Telescopics
Specifications

Crankshaft Ventilation Close breathing

Air filter Dry replaceable cartridge with safety element

Ignition Diesel compression

Electrical

Alternator 140 A
Battery 110.0
Starter 2.7 kW

Hydraulic System

Pump type Gear pump with LS valve

Pump capacity 100.00 L/min Relief valve pressure setting 250.00 bar

Control valve type Open center with flow sharing & flow compensators

technology Full flow filtration 90.00 L/min

Hydraulic filter specs Full flow filtr
Auxiliary flow front 90.00 L/min
Auxiliary flow rear 20.00 L/min

Drive system

Transmission Hydrostatic with electronic regulation

Main Drive Hydrostatic motor

Traction

Standard Tyres CAMSO 405/70-20 16PR TM R4

Max speed - turtle mode (24" / 20") 10 / 8,5 Max speed - rabbit mode (24" / 20") 31 /26,5 Max speed - turtle mode (24" / 20") - (Option high speed) 10 / 8,5 Max speed - rabbit mode (24" / 20") - (Option high speed) 40 / 35

Optional Tyres

405/70-20 16PR TM R4

MICHELIN 400/80-24 162A8 IND TL POWER CL

400/80-24 / 20PR TM R4

DUNLOP 405/70R24 168A2 152J MPT SPT9

MICHELIN 400/70R24 152A8/152B IND TL XMCL

DUNLOP 405/70R20 168A2 152J MPT SPT9

MICHELIN 400/70R24 152A8/152B IND TL XMCL

MICHELIN 400/70R20 149A8/149B IND TL BIBLOAD

DUNLOP 405/70R24 168A2 152J MPT SPT9

ALLIANCE 400/70-R20 149A8 ALLIANCE 405/70-R24 152A8

Brakes

Engine Braking
Parking and Emergency brake

Service Brake

Hydrostatic Passive brake Oil immersed discs



Telescopics
Specifications

-	4				=			
- 6-	٠	\sim	\sim	B/P	н	B ²	a	a
- 10	п.	ᇆ	ᇆ	r	п		н	Œ
_	_	_	_	-	-	-	-	-

Steering Pump	Priority valve on pump
0	

Steering Mode 2 wheel steering / 4 wheel steering / Crab-steering

Fluid Capacities

Axles front/rear	6,0/6,0
Gear box	0.70 L
Cooling system with heater	14.50 L
Engine oil with filter	12.60 L
Fuel tank	115.00 L
Adblue ® tank	22.40 L
Hydraulic tank	47.00 L
Hydraulic system	87.00 L

Fluid Specifications

Coolant Ethylen Glycol Mix 50:55

Engine Oil "ACEA E7/9 API CJ-4 or above Viscosity: -30 to 40 °C :

SAE 0W30 -20 to 40°C : SAE 5W30 -15 to 40°C : SAE

10W30"

Fuel "Diesel fuel low Sulphur - EN 590 : 2013 -ASTM D975C-15

Grade 1D or 2D S15"

Brake Fluid None. Brakes use hydraulic system pressure

Hydraulic Fluid MS68

Transmission Oil ELF SF3 / TOTAL DYNATRANS FR

Grease for hinges and boom gliders TOTAL MULTIS EP2

Controls

Engine Electronic engine speed governor
Starting Key-type starter switch and shutdown.
Front auxiliary Variable thumbwheel on joystick

Boom raising / lowering Joystick electronic

Boom exension /retraction Variable thumbwheel on joystick

Service brake Pedal-activated wet multi-disk on front axle

Secondary brake Passive brake Passive brake

Steering Proportional hydraulic steering via a conventional steering

wheel

Speed range and Forward/reverse drive Switch for hydrostatic motor and switch on joystick or lever

for FNR

Steering modes Button and screen for selection

Auxiliary pressure release Bobcat Coupler
Eco mode Eco mode switch
SHS mode SHS mode switch

Instruments

Instruments



Telescopics
Specifications

- Gauges
 - · Engine RPM
 - Total operating hours
 - Job hours
 - Boom angle
 - Vehicle speed
 - Fuel gauge
 - Engine coolant temperature gauge
- · Indicators
 - Front and rear wheel alignment status on screen
 - · Headlight full beam
 - · Headlight low beam
 - Position lights
 - Left and right turn
 - Trailer turn
 - Parking brake
 - · Longitudinal stability level
 - Windscreen wipers
 - Work lights
 - Flashing warning light
 - Hazard warning lights
 - Gear Speed choice
 - Hydraulic function lock
 - · Rear fog lights
 - Heater fan
 - Hydraulic fluid over-temperature
 - Engine coolant over-temperature
 - · Low oil pressure
 - Battery not charging
 - · Longitudinal stability alarm

Serviceability

Serviceability

- · Access through the side engine cover and access panel:
 - Air cleaner
 - Fuel filter
 - Engine oil filter
 - · Engine oil dipstick
 - Starter
 - Alternator
- · Access within the cab:
 - · Glass washer fluid
 - Fuses, diodes and relays
 - ISL control box

Environmental

Operator noise level (LpA) (EN 12053) 76 dB(A) Level of acoustic power (LwA) 106 dB(A) Whole body vibration (EN 13059) 1.80 ms⁻²



GETAQUOTE

Simply click the button or scan the QR code below to access our quote request form.

We will contact you as soon as possible. Thank you!



REQUEST QUOTE